

The impact of climate change on Canberra



ProfMarkHowden

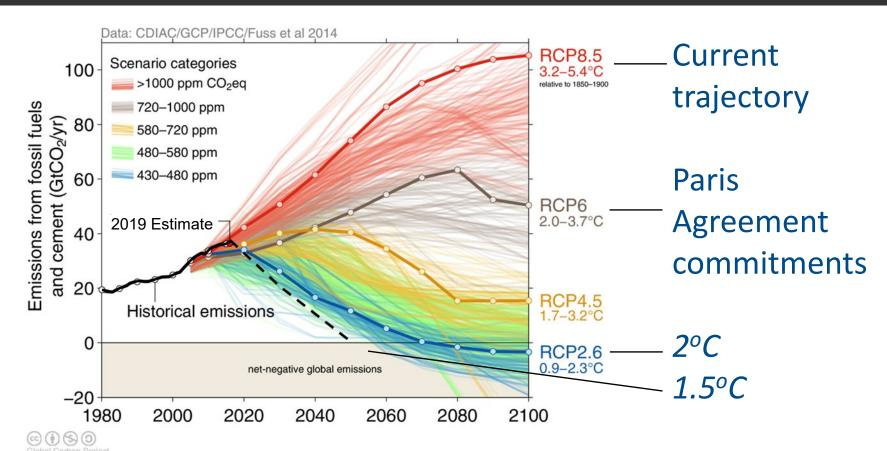
Professor Mark Howden

ANU Climate Change Institute

Vice Chair, IPCC Working Group II

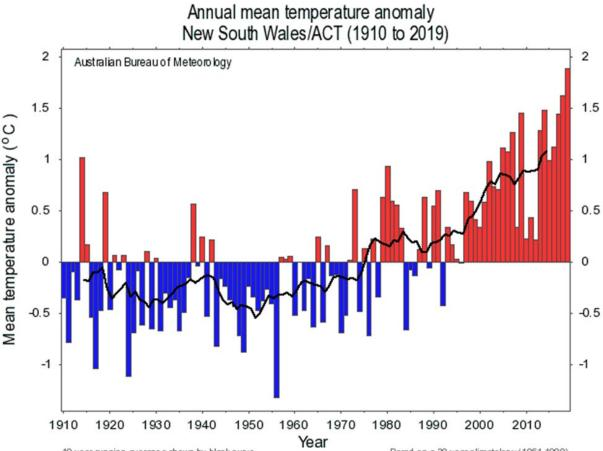


GHG emissions and temperatures





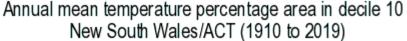
Our region is warming quickly

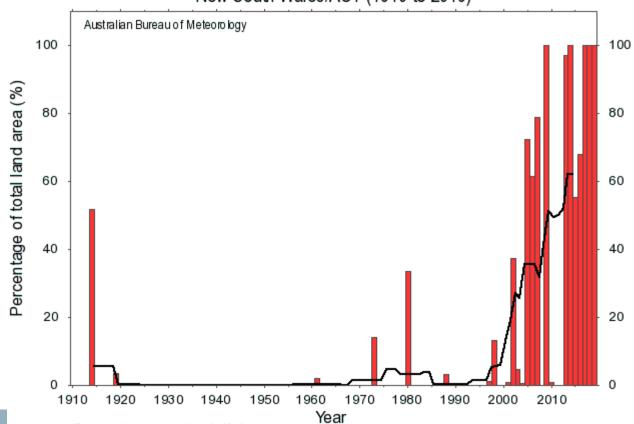


- Hottest year (+1.89°C) especially daytime temperatures (2.43°C above)
- Hottest summer
- Heatwaves in several months
- Hottest day record beaten on two successive days: 40.9°C and then 41.9°C



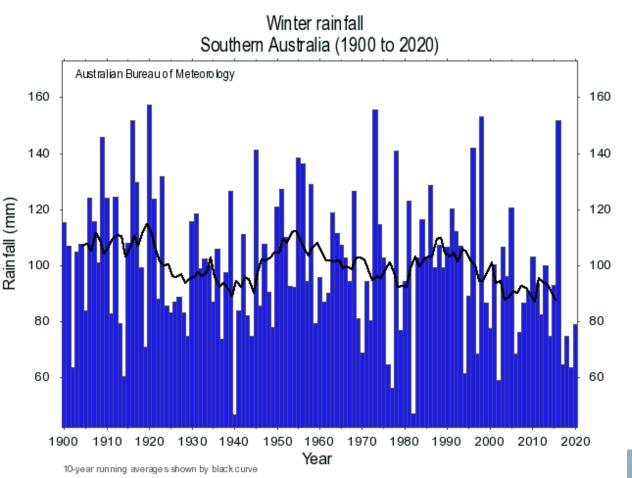
Extremes almost everywhere, all the time







Drying trends, droughts and fires

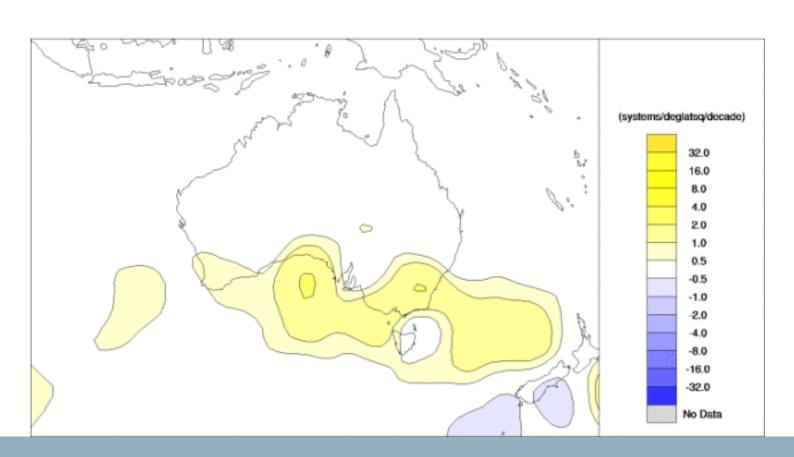


- Increased propensity for droughts and decreases in river flows
- Fire season has extended, and intensity, frequency and burnt area have increased
- Control burning opportunities reduced

BoM 2020; Howden et al. 2020

Change in pressure systems: Australia

Trend in Annual Anti-Cyclone Density 1970-2019

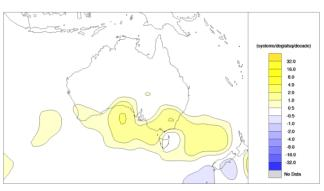


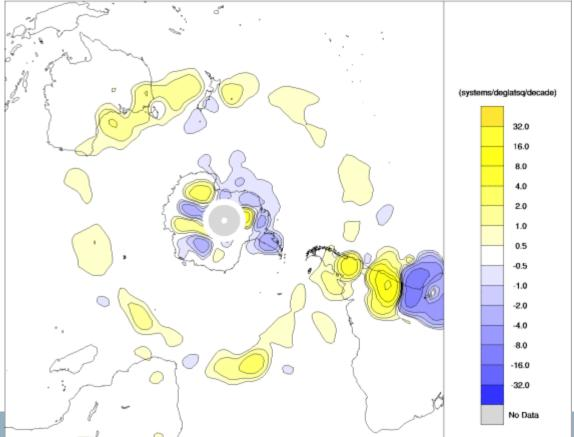


Change in pressure systems: Sthn Hemisphere

Trend in Annual Anti-Cyclone Density 1970-2019

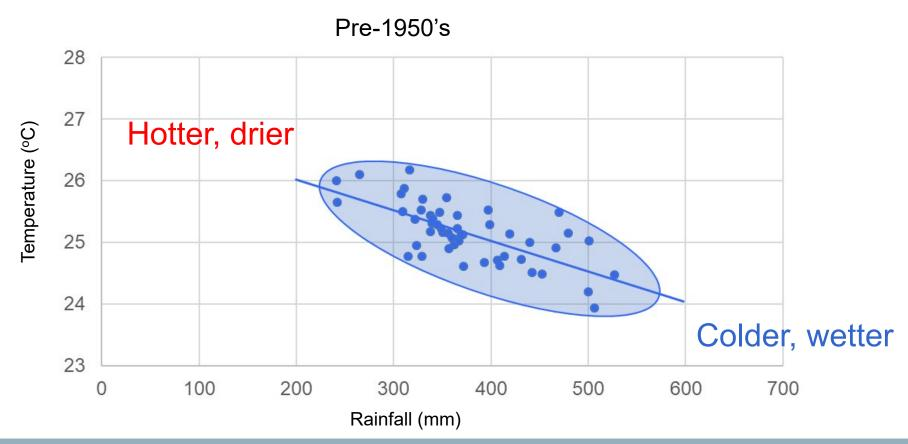
Trend in Annual Anti-Cyclone Density 1970-2019







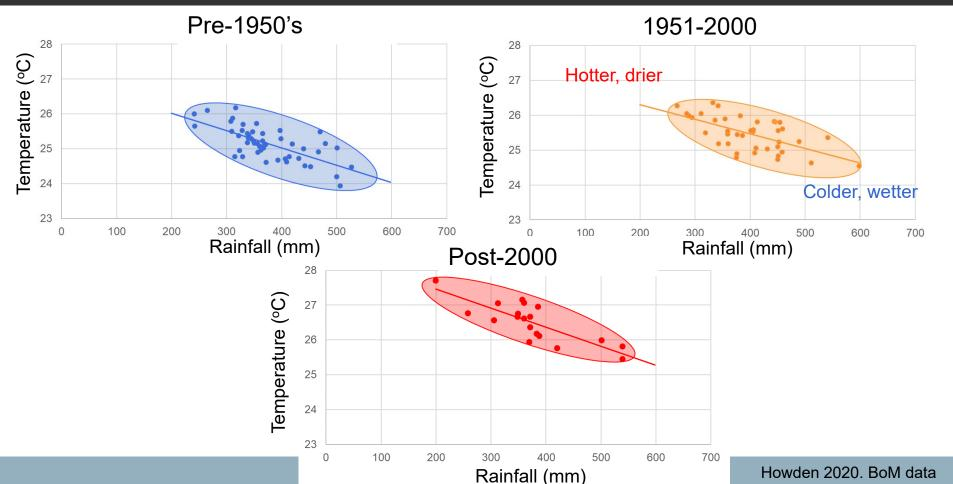
The rainfall-temperature operating envelope



Analysis: Howden 2020. BoM data

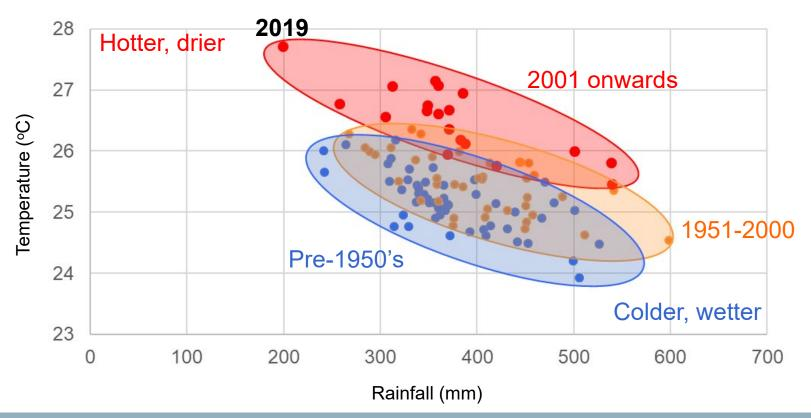


Rainfall-temperature operating envelopes





A changed operating environment

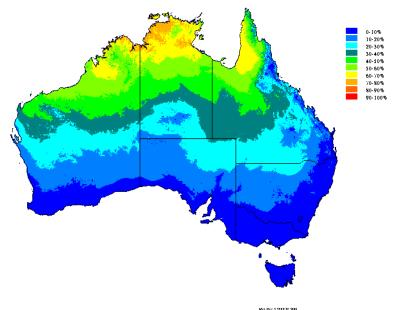


Analysis: Howden 2020. BoM data



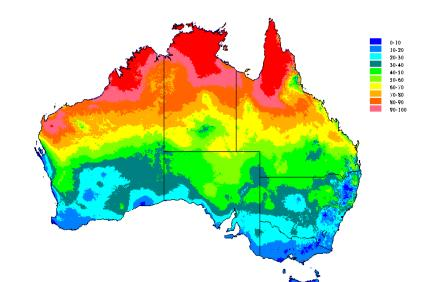
Changes in heat stress frequency

Historical heat stress



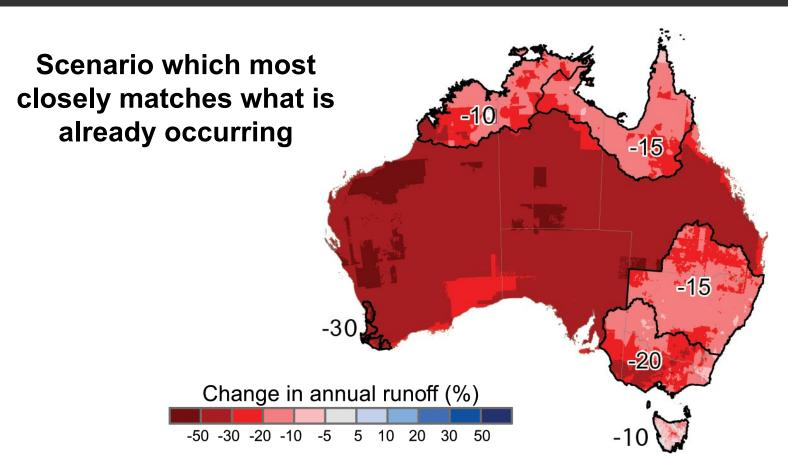
Queensland Government Natural Resources and Mines

Heat stress 2.7°C warmer



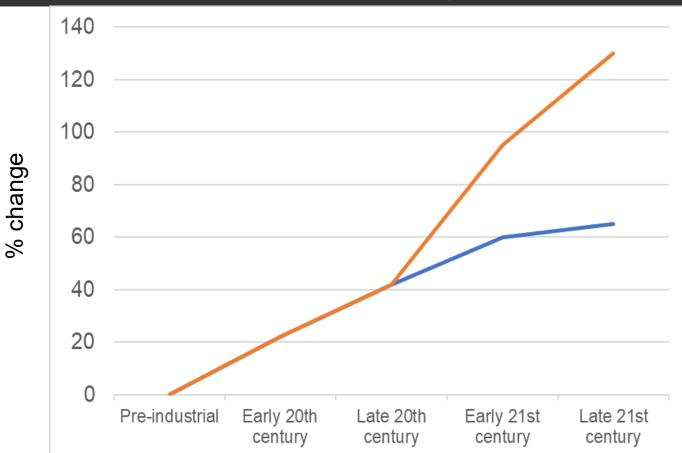


Run-off change per °C warming





ENSO-related disruptions increasing

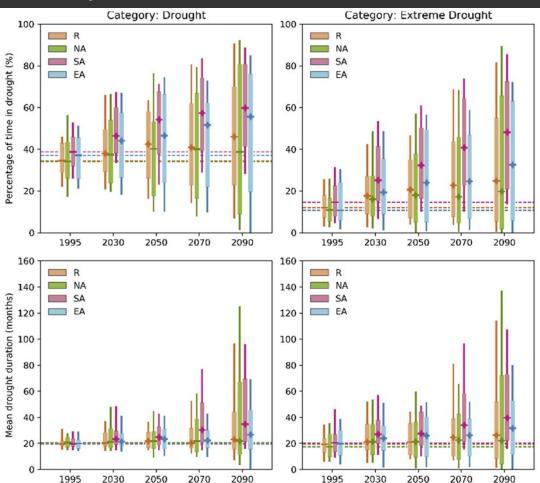


High emissions scenario

Low emissions scenario



Drought projections: Australia



More frequent, longer and more extreme droughts



A sustainable Canberra under climate change

- ACT Climate Change Strategy is a great start
- Leadership through both what we are doing here and helping other jurisdictions to follow their own, unique path to climate change sustainability
- Pathway to reduced GHG emissions urgency
- Adaptation strategies (built environment, health, biodiversity, transport, food, water, fire etc)
- Synergies from both adaptation and mitigation including developing the ACT as an R&D leader

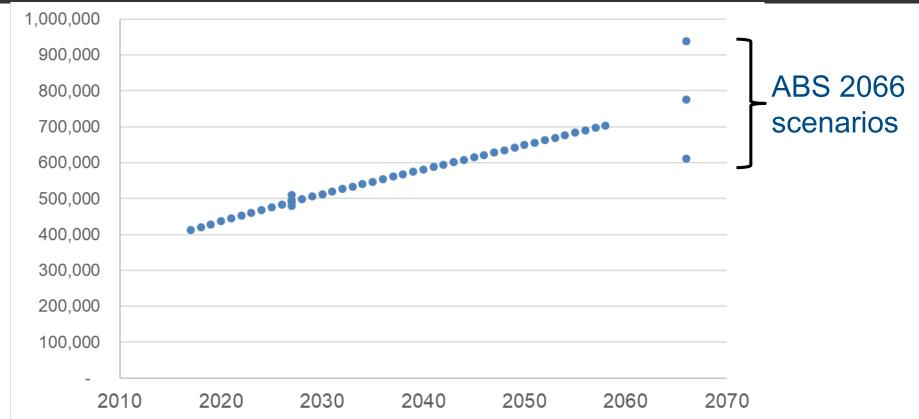


A sustainable Canberra under climate change

- Living Infrastructure Plan
- Green and liveable city
 - provides shade and space for outdoor recreation
 - encourages active transport
 - retains water in the landscape
 - supports wildlife and biodiversity
- BUT green infrastructure requires water
- More water will be needed under climate change for the same level of 'service'



Population projections: ACT



More water we use, the less for downstream users in the MDB

- Canberra's climate is already changing
- More change is likely and the impacts substantial
- Leadership in reducing emissions is important
- Climate adaptation will be needed across almost every aspect of our lives and of the city
- We know how to implement some of these adaptations but not all – systems view
- Learning together and working together will be critical



Thankyou

Prof Mark Howden
ANU Climate Change Institute
mark.howden@anu.edu.au
@ProfMarkHowden
+61 2 6125 7266

Vice Chair, IPCC Working Group II

